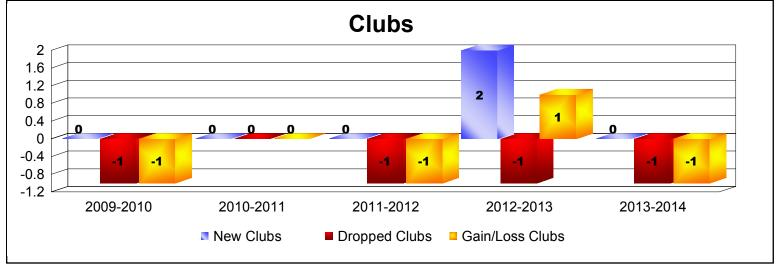
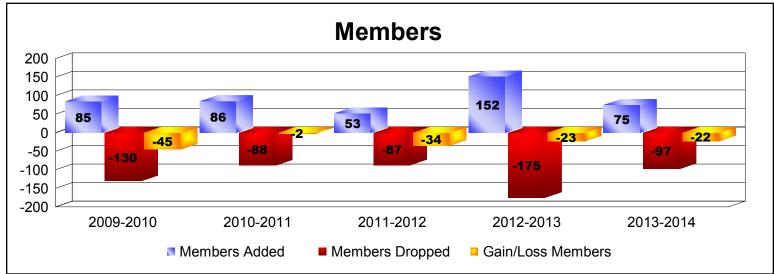
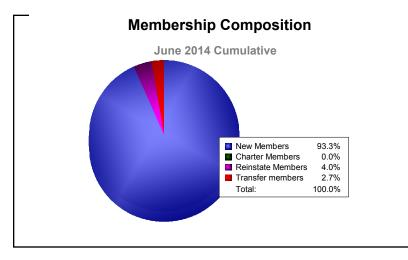
District 104 E

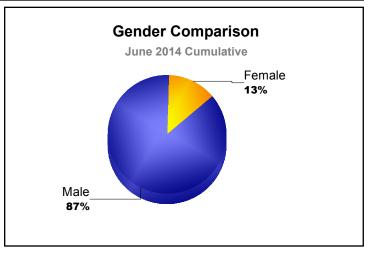
As of June 2014 Cumulative

Year	New Clubs	Dropped Clubs	Gain/ Loss Clubs	New Members	Charter Members	Reinstate Members	Transfer Members	Total Member Added	Total Members Dropped	Gain/ Loss Members
2009-2010	0	-1	-1	83	0	2	0	85	-130	-45
2010-2011	0	0	0	83	0	1	2	86	-88	-2
2011-2012	0	-1	-1	33	0	2	18	53	-87	-34
2012-2013	2	-1	1	102	42	4	4	152	-175	-23
2013-2014	0	-1	-1	70	0	3	2	75	-97	-22
Average	0	-1	0	74	8	2	5	90	-115	-25









MBR0065 Page 1 of 1 9/2/2014 12:29:29PM